

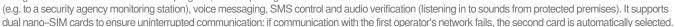
## PERFECTA 32-WRL LTE

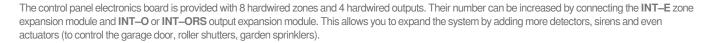
## ALARM CONTROL PANEL

The PERFECTA alarm control panels are designed to protect small and medium–sized premises such as apartments, single–family houses, segments in terraced houses, offices, small businesses etc. They provide protection as required by EN 50131 for Grade 2. The control panels are characterized by simple configuration as well as easy and intuitive operation using keyfobs. The alarm system functions can also be controlled remotely using the **PERFECTA CONTROL** application for mobile devices and **MPT–350** keyfobs working.

The control panel makes it possible to create wired and wireless (433 MHz frequency band) systems. Radio transmissions can be bidirectional (with wireless PRF–LCD–WRL keypads and MSP–300 R sirens) or unidirectional (with MICRA series detectors and MPT–350 keyfobs). Wireless communication allows for easy expansion of the existing system, without having to lay additional cable runs.

A cellular phone with support for LTE\* data transmission is used in the PERFECTA 32–WRL LTE model. It enables operation with a mobile application with PUSH notification capability, remote system configuration from the **PERFECTA Soft**program, event reporting






The control panel enables the system to be divided into two partitions with a choice of three arming modes (day, night, full). Each zone can be assigned to one or both supervised areas.

The system can be configured in two ways: from a computer with PERFECTA Soft program installed (locally – connection via RS-232 (TTL) port, remotely – using data transmission over the cellular network\*), as well as from the keypad, using key sequences in the service menu.

- compliance with EN 50131 Grade 2
- from 8 to 32 programmable hardwired zones:
  - o configuration options: NO, NC, EOL, 2EOL/NO, 2EOL/NC
  - o support for roller shutter and vibration detectors
- from 4 to 12 programmable hardwired outputs
- 2 power outputs on the mainboard
- additional 4 wireless outputs for operating MSP-300 wireless sirens
- built-in modules
  - $\circ \ \ \text{cell phone with 2 nano-SIM slots (SMS, reporting to monitoring station, mobile application, PUSH notifications)}$
  - $\circ\,$  voice (playback of voice messages for the telephone notification)
  - o audio alarm verification (listening in)
  - o 433 MHz radio module
- $\bullet \ \ \text{integrated radio module operating at 433 MHz, supporting encrypted wireless communication:} \\$ 
  - bidirectional with PRF-LCD-WRL keypads and MSP-300 R sirens
  - unidirectional with MICRA series detectors, MPT-350 keyfobs and MRU-300 radio signal repeaters
- system division into 2 partitions:
  - o 3 arming modes in each partition
  - o option to assign a zone to two partitions
  - o user-controlled or timer-controlled
- communication bus for connecting keypads (PRF-LCD), expansion modules (INT-E, INT-O, INT-ORS)





- system control using:
  - PRF-LCD or PRF-LCD-WRL keypads (up to 4)
  - PERFECTA CONTROL mobile application
  - MPT–350 keyfobs (up to 15)
- firmware updates available
- passwords:
  - 15 user codes
  - 1 service code
- · editable names (of users, partitions, zones, outputs and modules) for easy control and supervision of the system
- 8 timers with exceptions setting capability
- memory of 3584 events
- automatic diagnostics of the system main components
- built-in switch-mode power supply:
  - o over-current protection
  - o battery deep discharge protection
  - o battery charging current control
- programming control panel settings:
  - o locally keypad or computer with PERFECTA Soft program installed, connected to the control panel RS 232 (TTL) port
  - remotely computer with PERFECTA Soft program installed, connecting to the control panel via LTE\*
- \* support for data transmission using the LTE/HSPA+/EDGE/GPRS technology depending on the cellular network capabilities



## TECHNICAL DATA

Voice messages	16
	10
Event log	3584
Partitions	2
Timers	8
Board dimensions	160 x 110 mm mm
Operating temperature range	-10+55°C
Supply voltage (±15%)	18 V AC, 50-60 Hz
Standby mode current consumption	240 mA
Max. current consumption	630 mA
Weight	154 g
Maximum humidity	93±3%
Battery failure voltage threshold (±10%)	11 V
Battery cut-off voltage (±10%)	10,5 V
Operating frequency band	433,05 ÷ 434,79 MHz
Radio communication range (in open area)	w zależności od urządzenia m
Environmental class according to EN50130-5	II
Maximum current consumption from the battery	450 mA
Programmable wired inputs	8
Maximum number of programmable inputs	32
Programmable wired outputs	4
Maximum number of programmable outputs	16
Supplying outputs	2
Communication buses	1
Keypads	up to 4
Security grade according to EN 50131	Grade 2
Recommended transformer	40 VA
Users	15
Current-carrying capacity of KPD output	500 mA / 12 V DC
Output voltage range	10,5 V14 V DC
Battery charging current	500 mA
Power supply output voltage	12 V DC ±15%
Telephone numbers for notification	8
Power supply output current	2 A
Low current programmable outputs rating	25 mA / 12 V DC
Current-carrying capacity of programmable high-current outputs	1000 mA / 12 V DC
AUX output	500 mA / 12 V DC
Standby current draw from battery	150 mA